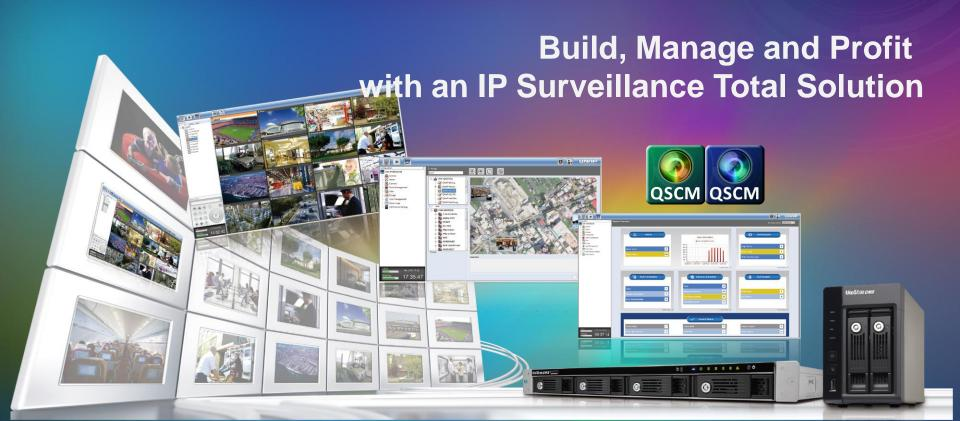
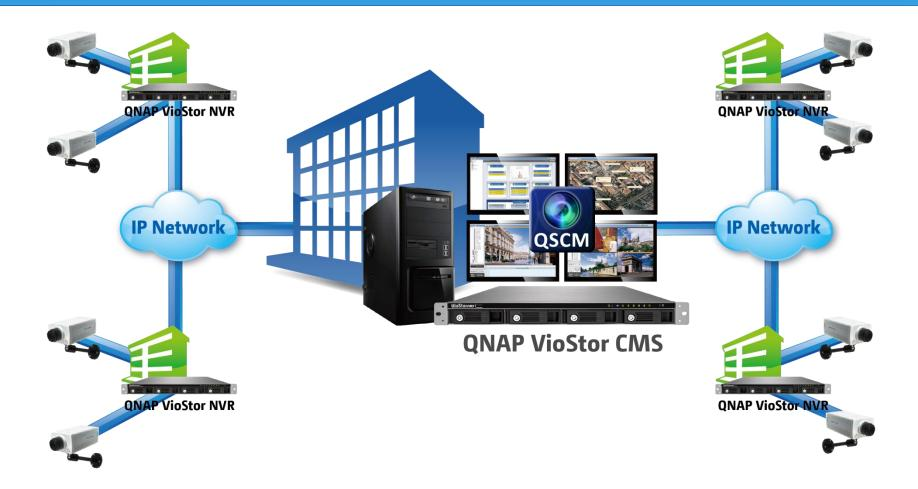
Introducing QNAP Surveillance Central Management System



Agenda

- QSCM Structure Overview
- QSCM Feature Highlights
 - Centralized Event Management
 - Centralized Device Management
 - Flexible Central Monitoring
 - Open Platform
 - Online Project Scalability
- Project Planning Tips
- QSCM Lite Introduction

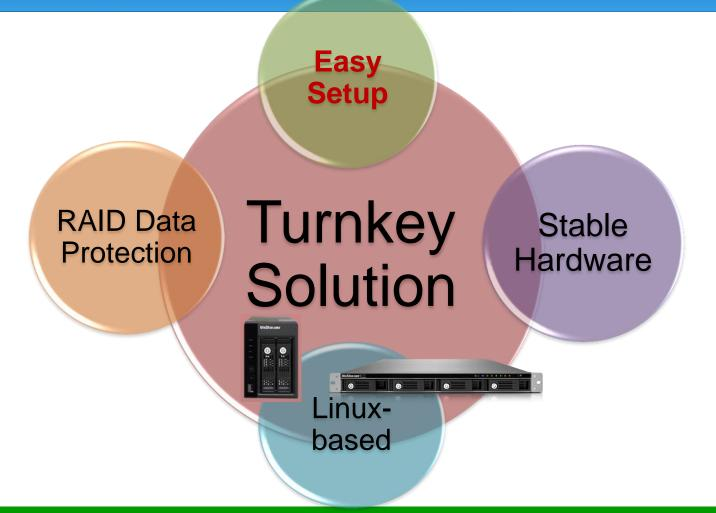
QSCM Structure



QSCM Application




Server – Turnkey Solution

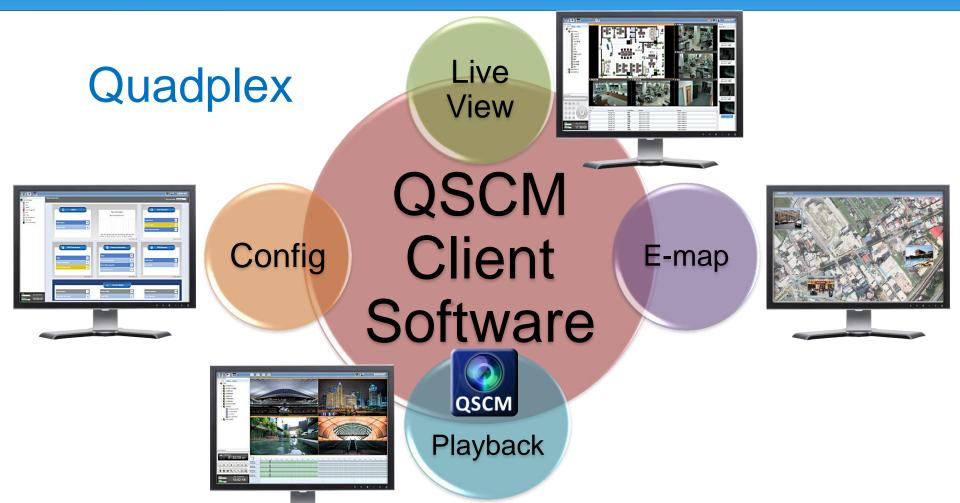


Easy Setup

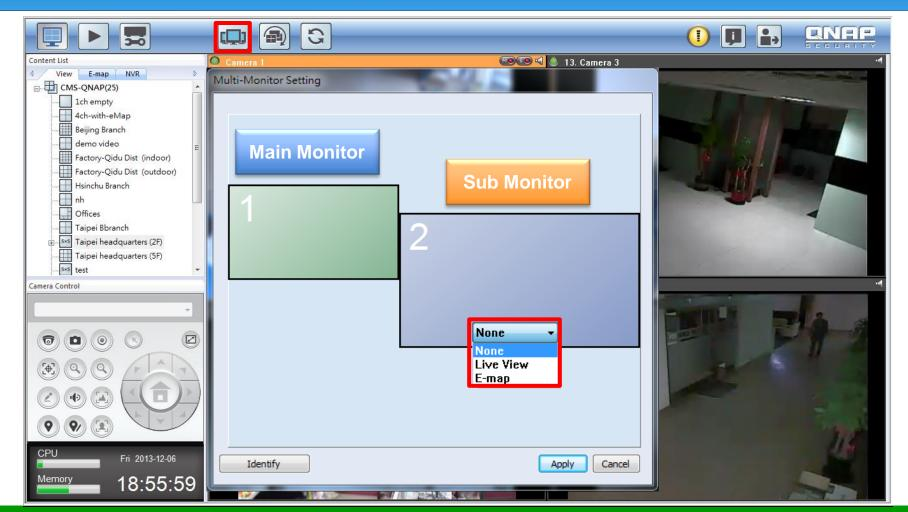
- > Easy system setup in 6 steps
 - ① Install the hard disks
 - ② Connect the network cable and power on the CMS server
 - 3 Using QNAP Finder to detect CMS server IP add
 - Run the Quick Configuration
 - ⑤ Install CMS client software on a PC
 - 6 Log into CMS server from CMS client



Client – Easy Central Monitoring



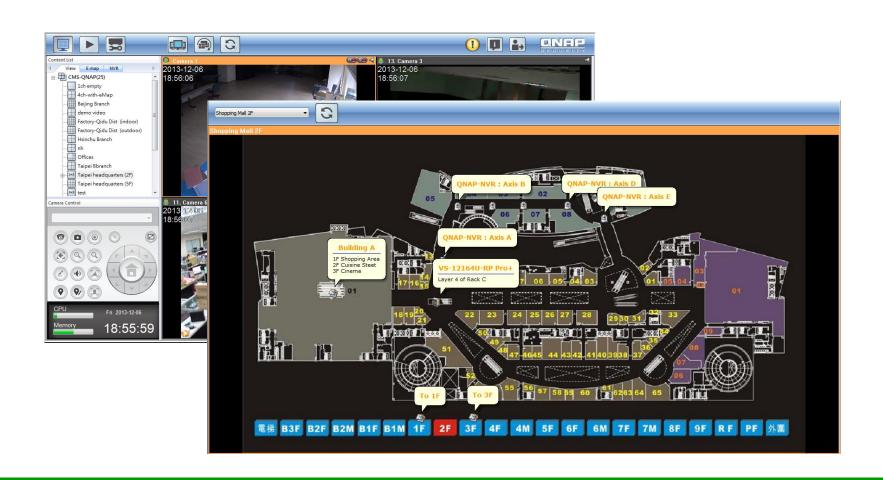
Multi-Monitoring Settings



Sub Monitor – Live View



Sub Monitor – E-map



Feature Highlights

Centralized Event Management

Central Monitoring

Centralize Site with Ease

QNAP VioStor Online License Scalability Centralized **Device Management Open Platform** Flexible

Centralized Event Management

Features for you to instantly respond and track to any event from multiple sites

E-map Based Event Alert

When event occurs, camera icons turns into red indicators to show the event location

Double-click the camera icon to get the live view video of the

event status

> Event source:

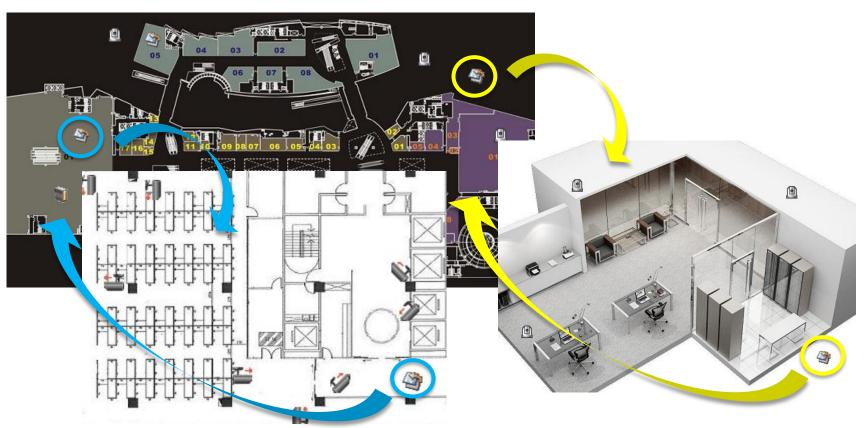
Edge motion

Camera I/O



Multi-directional E-map links

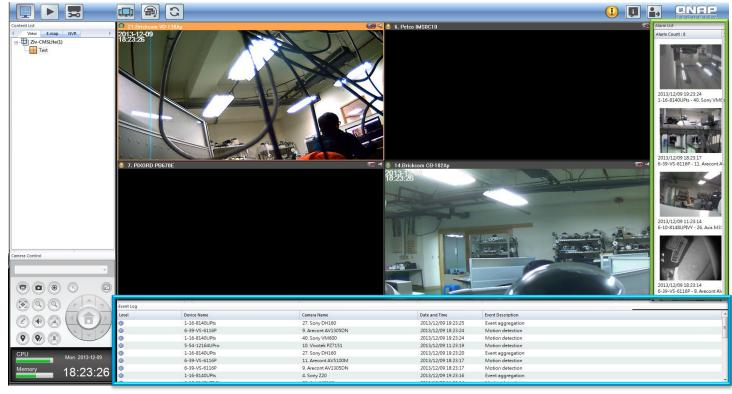
Hyperlink Concept



Alarm Mode

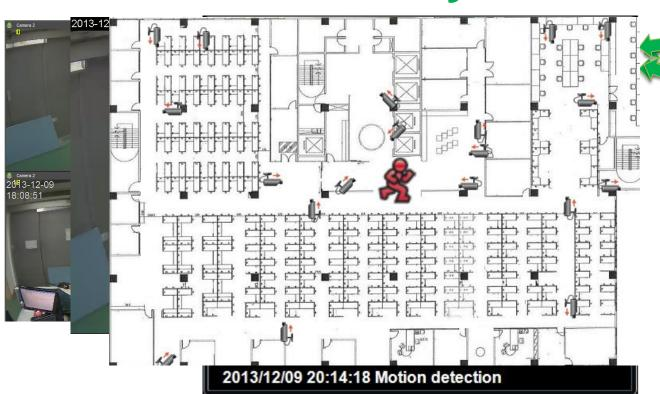


Alarm List + Event Log



Instant Handling





Alarm List

Alarm Count: 8



2013/12/09 19:23:24 1-16-8140UPts - 40. Sony VM6



2013/12/09 18:23:17 6-39-VS-6116P - 11. Arecont A



2013/12/09 11:23:14 6-10-8148UPIVY - 26. Axis M3:

Dashboard

- Status overview (NVR/Camera/User) and alarm stats chart
- Click "learn more" for detailed info
- Abnormal event marked in yellow



Bookmark

- Note for unexpected event
- Available in both live view & playback
- > Either default or detailed content
- Efficient evidence search



Qetail Bookmark



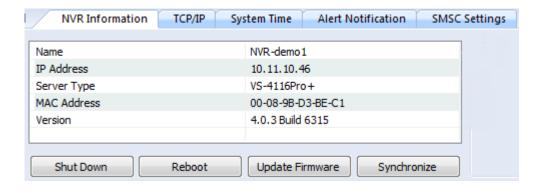
Centralized Device Management

Features for you to easily manage and set up hundreds of NVR and cameras

Remotely and Centrally Configure

> NVR

- E-mail notification
- SMS notification
- Shutdown/Reboot
- Update firmware



Camera

- Recording parameter
- Recording schedule
- Audio/Manual recording

"Apply All" Configuration

> Settings can be synchronized by grouping devices of the same model, saving configuration time.

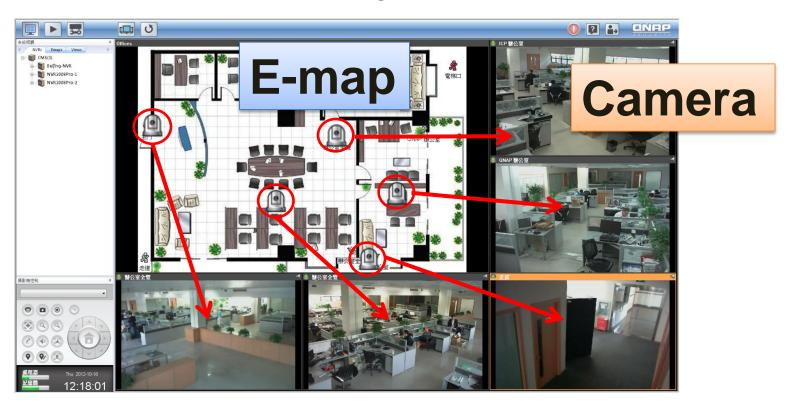


Flexible Central Monitoring

Features for you to safeguard your places more efficiently and with no blind spots

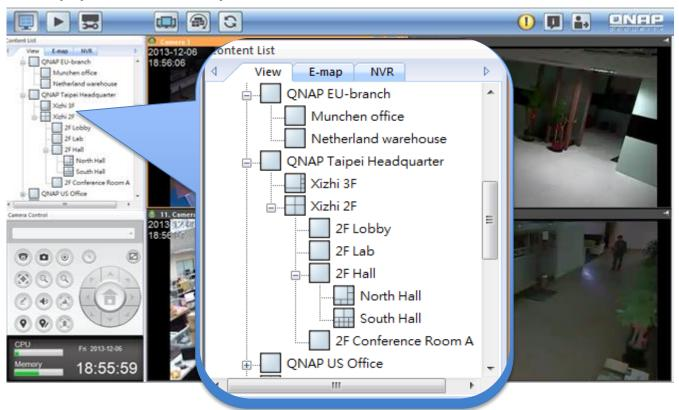
View Content

> Easier floor plan management



Tree-structure Content List

Tree-structure design makes it more efficient to organize and classify your floor layouts



Unique Sequential Mode

- Different importance with different settings
 - Critical areas without rotating
 - General areas in sequential mode



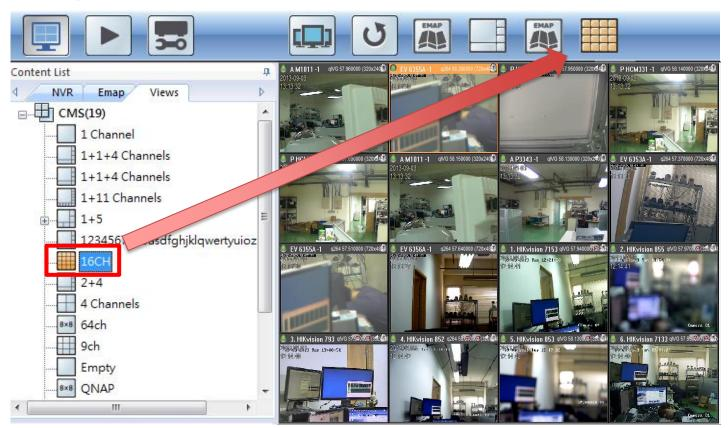
Easy Resource Check

A quick resource check if decoding loadings on platform are too high



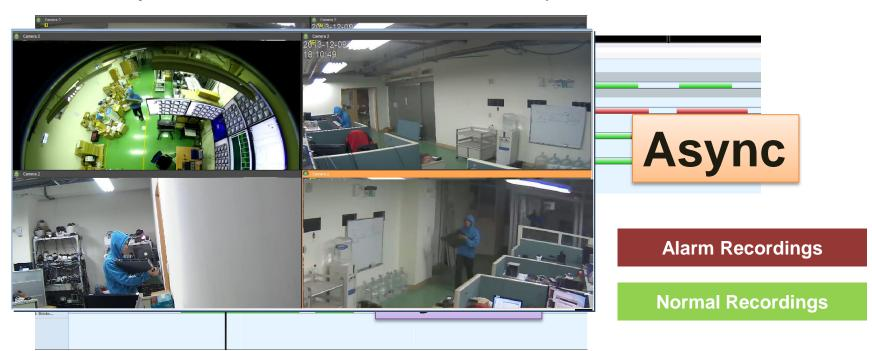
Shortcut

Drag and drop the most frequently watched content



Centralized Playback

- Centralized playback up to 16 cameras from 16 NVRs
 - Sync Mode: Capture the moment from different angles
 - Async Mode: Trace and track the suspect at different time



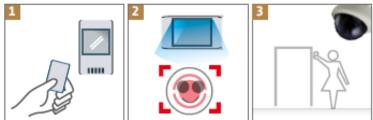
Open Platform

Seamlessly integrate applications into your systems and manage them all together

Open Platform*

> Common 3rd party related application

- Access Control
- POS (Point of sale)
- LPR (License plate recognition)
- IVA (Intelligent video analytics)
- Face Detection



- > 3rd party information can be recognized as the event source to trigger the pre-defined actions automatically
- Integration is applicable upon request

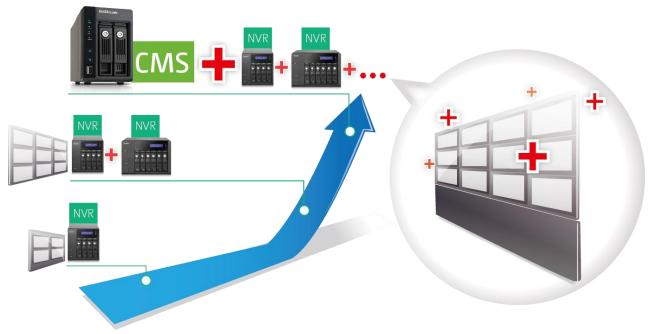
^{*}Available in QSCM V1.2.0

Online License Scalability

Give you the long-term flexibility and scalability to wisely invest

Project License Scalability

➤ The number of channel license can be expanded online upon project expansion.



QSCM High Scalability

Comparing Items	Local Display	Multi-Server View (Free VMS)	QSCM (CMS)	
Number of NVRs supported	1	30	128	
Number of channels supported	64	128	1,024	
Number of monitors supported	1	2	8	
Concurrent user connections	1	32	Unlimited	
Applicable site size	Small Scale Sites	Medium Scale Sites	Large Multi-Site	
	(1-64 CH)	(64-128 CH)	(64-1,024 CH)	
Key Feature	Flexibility of Deployment	Remote Monitoring	Centralized Monitoring and Management	

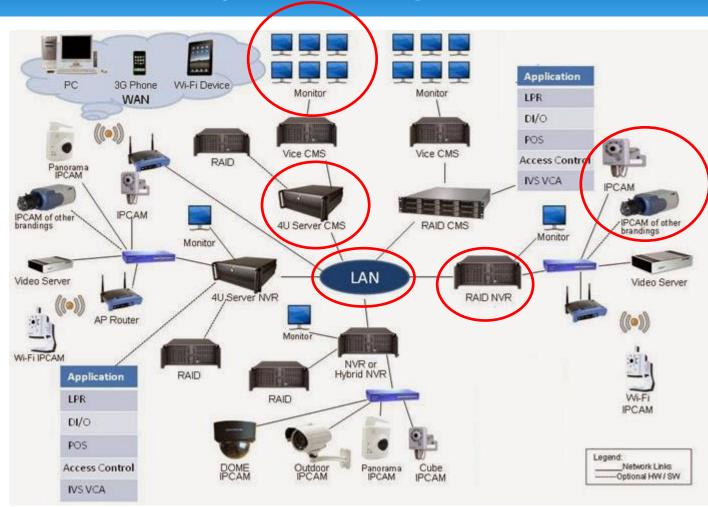
Centralized **Event Management**

Centralized **Device Management** **License Scalability**

Flexible **Central Monitoring** **Open Platform**

Online

Project Component



Solution Framework





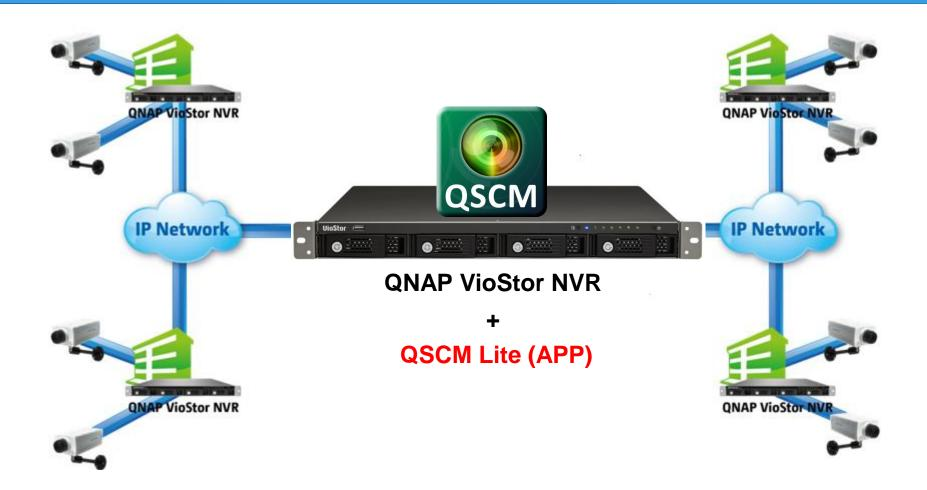
QSCM Lite

A powerful App(QPKG) turns your NVR into a CMS Server to control NVR/NAS Surveillance Station

QSCM Lite

- What is QSCM Lite?
 - QSCM as an App (QPKG) installed on QVR 5.0
- > What is the difference between CMS & CMS Lite?
 - Limited QSCM functions
 - App revision schedule isn't project-oriented.
 - Free of charge
- > Why QSCM Lite?
 - Multi-server enhancement → to boost QVR requests
 - QSCM free trial → to encourage QSCM use and feedback

How does QSCM Lite work?



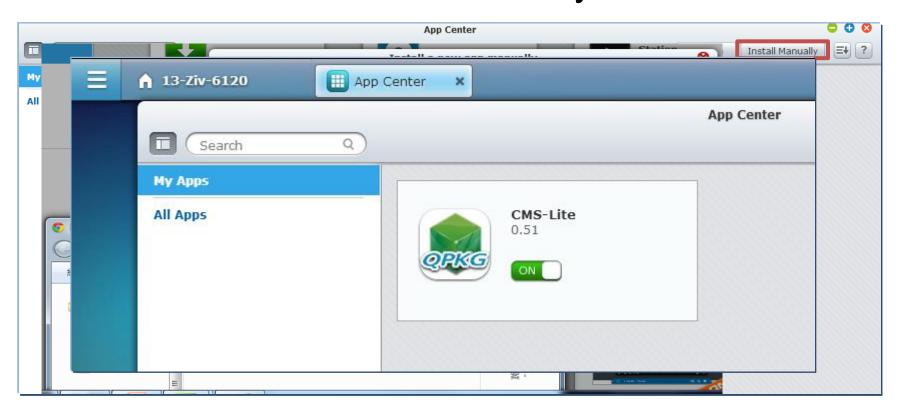
Easy Setup

- > Easy system setup in 3 steps
 - ① Have a VioStor NVR
 - ② Download QSCM Lite App on App Store and install
 - 3 Choose "Login to CMS Lite" when login




QPKG Installation

Or "Install the QPKG Manually"



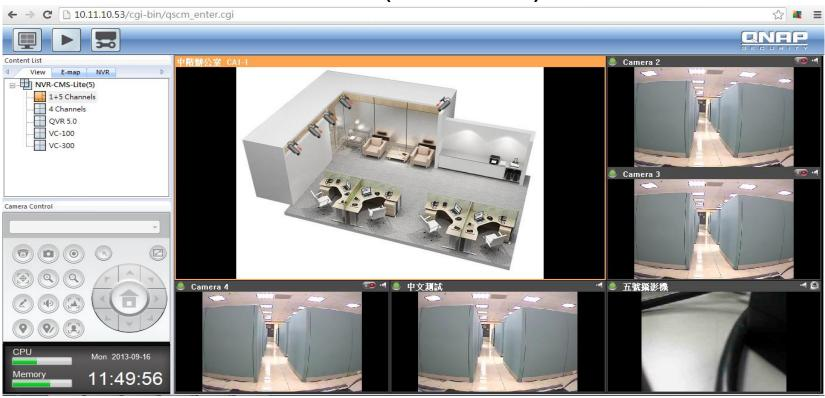
No System Burden

➤ Turn if off when you are afraid it affects the system, or no longer need it.



Web-Browser Based

> QSCM on QVR 5.0 (Chrome)



OSCM Product Segment

30

128

32

Remote

Monitoring

16

256

32

Multi-Server

Enhancement

128

1,024

8

Unlimited

Centralized

Monitoring and

Management

Qocivi i Todact oeginent					
Comparing Items	Local Display	Multi-Server View (Free VMS)	QSCM Lite* (App/QPKG)	QSCM (CMS)	

64

Flexibility of

Deployment

Number of NVRs

Number of channel

monitors supported

*Available in 2014 Jan.

Concurrent user

connections

Key Feature

supported

supported

Number of

Thank you! www.qnap.com